Summer 2009 Volume 35



General Information

American Ivy Society P. O. Box 163 Deerfield, NJ 08313

Membership

The American Ivy Society Membership Laurie Perper 512 Waterford Road Silver Spring, MD, 2090 I

Officers and Directors

President—Suzanne Warner Pierot
Vice-President—Rosa Capps
Treasurer—Susan Hendley
Membership—Laurie Perper
Registrar, Ivy Research Center Director—Russell Windle
Taxonomist—Dr. Sabina Mueller Sulgrove

Frank Batson, Rachel Cobb, Susan Cummings, Barbara Furlong, Constance L. Meck, Dorothy Rouse, Daphne Pfaff, Pearl Wong

Ivy Journal Editorial Staff:

Rachel Cobb, David Pfaff, Patricia Riley Hammer, Henri Nier, Suzanne Pierot, Sabina Sulgrove, Russell Windle

The lyg Journal is published once per year by the American Ivy Society, a nonprofit educational organization. Membership includes a new ivy plant each year, subscription to the lyg Journal and Between the Vines, the newsletter of The American Ivy Society.

Editorial submissions are welcome. Mail typed, double-spaced manuscript to the *Ivy Journal* Editor, The American Ivy Society. Enclose a self-addressed, stamped envelope if you wish manuscript and/ or artwork to be returned. Manuscripts will be handled with reasonable care. However, AIS assumes no responsibility for safety of artwork, photographs, or manuscripts.

Every precaution is taken to ensure accuracy but AIS cannot accept responsibility for the corrections or accuracy of the information supplied herein or for any opinion expressed.

The American Ivy Society P. O. Box 163, Deerfield, NJ 08313 www.ivy.org

Remember to send AIS your new address. The Post Office does not forward Ivy Journals.

Copyright 2009. The American Ivy Society. All Rights reserved. No part of this publication may be reproduced in any form, by photostat, microfilm, xerography, or any other means, or incorporated into any information retrieval system, electronic or mechanical, without permission of the copyright owner.

ISSN: 0882-4142

Press Information

Suzanne@hvi.net

Ivy Identification, Registration

Russell A. Windle American Ivy Society P.O. Box 461 Lionville, PA 19353-0461 IvyID@worldnet.att.net

ly Journal 2009 Vol. 35 www.ivy.org

Ivy Journal

Summer 2009	Volume 35
CONTENTS	
List of Illustrations	4
Index of Sponsors	4
For More Information	5
AIS Chapter Listing	5
Regional Ivy Collections	5
Index to Drawings	6
President's Message	8
My Time With Brother Ingobert by Garry Grueber	10
Illustrated Guide To Ivies Part One-Hedera Helix	13
Ivy of the Year Poster	24
Ivy of the Year 'Ritterkruez'	47



Brother Ingobert harvesting cuttings in the ivy nursery at the Neuberg Monestary.

Cover: Hedera helix 'Ritterkreuz', lvy of the Year 2010. Photo by Rachel Cobb

LIST OF ILLUSTRATIONS

Commercial Sponsors List

Hedera helix 'Ritterkruez'	Cover
Br. Ingobert harvesting ivy cuttings	3
Greenhouses at the Neuburg Monestary	4
Index to Ivy drawings	6
Title of book is Hedera Sorten	8
Brother Ingobert with Garry Grueber	9
Brother Ingobert sticking cuttings	12
Hedera helix 'Ritterkruez'	48
LIST OF SPONSORS ADS	
Membership	48
Evergreen Nursery	49
Cliff Finch's Topiary Zoo	49
The Begonian	49
EuroAmerican Propagators	49
Gilson Gardens	50
Hobby Greenhouse Association	50
Mary's Plant Farm & Landscaping	50



51

Greenhouses at the Neuburg Monestary near Heidelburg, Germany

FOR MORE INFORMATION

SPECIFIC IVY QUESTIONS

Growing Ivy Outdoors

Dr. Sabina Mueller Sulgrove 2624 Center Creek Circle Spring Valley, OH 45370-9000

Judging Standards

The American Ivy Society P. O. Box 163 Deerfield, NJ 08313 www.ivy.org

AIS CHAPTERS

Atlanta Chapter

Contact: Rosa B. Capps 575 Milligan Drive Stone Mountain, GA 30083-4055

Eastern Chapter:

Contact: R. A. Windle P.O. Box 461, Lionville, PA 19353

San Diego Chapter

Contact: Pat Hammer P.O. Box 23-1208 Encinitas, CA 92023

Ontario Chapter

Contact: Barbara Furlong 26 Alcaine Ct. Thornhill (Markham) Ontario, Canada L3T 2G7

New York State Chapter

Contact: Veronica Dapp 4036 Willodale Ave. Blasdell, NY 14219-2722

Buffalo Botanical Garden

2655 South Park Avenue Buffalo, NY 14218

REGIONAL IVY COLLECTIONS

California

Filoli Center National Trust for Historic Preservation 86 Cañada Road Woodside, CA 94062 Phone 650-364-8300

Florida

Sugar Mill Botanic Gardens 950 Old Sugar Mill Road Port Orange, FL 32119 Phone 904-788-3645

Maryland

Brookside Gardens 1500 Glenallan Avenue Wheaton, MD 20902 Phone 301-929-6509

New York

Buffalo & Erie County Botanical Gardens 2655 South Park Avenue Buffalo, NY 14218 Phone (716) 827-1584

Illinois

Chicago Botanic Gardens Hardiness Trials 1000 Lake Cook Road Glencoe, IL 60022 Phone 847-835-5440

INDEX TO IVY DRAWINGS

	AND		
14	'Alt Heidelberg'	6	'Filigran'
45	'Ambrosia a	34	'Flavescens'
32	(see 'Gertrud Stauss' Mut 2)	6	'Fleur-de-lis'
	'Anne Marie'	1	Fluffy Ruffles'
14	'Atropurpurea'	19	'Garland'
32	'Aureo-variegata'		'Gavotte' (see 'Brokamp')
14	'Baltica'	35	'Gertrud Stauss'
15	'Big Deal'	45	'Gertrud Stauss' Mut. 2
15	'Boskoop'	35	'Glacier'
15	'Brokamp'	43	'Glacier 'Mut. 3`
15	'Bulgaria'	19	'Glymii '
32	'Buttercup'	20	'Gnome'
33	'Caecilla'	36	'Gold Dust'
16	'California'	35	'Goldcraft'
6	'California Fan'	36	'Golden Pittsburgh'
32	'California Gold'		'Goldheart' (see 'Goldherz')
16	'Carolina Crinkle'	36	'Goldherz'
38	'Cavendishi'	36	'Goldstern I'
*· .~\·/	(see'Marginata')	45	'Goldstern' Mut. 2
33	'Chester'	45	'Goldwolke'
17	'Christian'	£	(see 'Harald' Mut. 3)
33	'Chrysanna'	7	'Green Feather'
16	'Cockle Shell '	19	'Green Finger'
16	'Congesta '	20	'Green Ripple'
17	'Conglomerata'		'Green Spear'
17	'Crenata'		(see 'Spear Point')
44	'Crispa-Form'	37	'Harald'
37	'Dealbata' (see 'Howardii')	45	'Harald' Mut. 3
44	'Diana'	45	'Harald 'Mut. 7
	(see 'Sylvanian' Mut. I)	20	'Harrison'
18	'Dickie Von Stauss'	37	'Howardii'
35	'Discolor'	20	'Irish Lace'
26	'Donerailensis'	21	'Itsy Bitsy'
33	'Elegantissima'	21	'Ivalace'
44	'Elfenbein'	37	'lubilee'
	(see 'Crispa-Form')	38	'Kleiner Diamant'
18	'Emerald Gem'	44	'Klon-Wingertberg'
18	'Emerald Globe'	42	'Knulch
18	'Erecta'	12	(see 'Shamrock 'Mut. 3)
34	'Eugen Hahn'	37	'Kolibri'
34	'Eva'	21	'Kurios'
17	'Fan'	21	'La Plata'
34	'Fantasia'	43	'Laubfrosch' (see 'Glacier' Mut. 3)

38	'Lee's Silver'	40	'Sagittaefolia variegata 1'
43	'Leo Swicegood'	43	'Schimmer'
	(see 'Spear Point' Mut. I)	· 1/1· .1	(see Typ. 'Schaefer I', Mut. I)
	'Little Diamond'	29	'Shamrock'
	(see 'Kleiner Diamant')	42	'Shamrock' Mut. 2
22	'Little Gem'	42	'Shamrock' Mut. 3
22	'Lucida Aurea'	29	'Shannon'
38	'Maculata'	46	'Serenade' (see 'Pittsburgh' Mut)
22	'Manda Crested'	40	'Sinclair Silverleaf'
22	'Maple Queen'	29	'Spear Point'
38	'Marginata'	43	'Spear Point' Mut. I
44	'Marie Luise'	41	'Spectre'
	(see 'Star' Mut.)	20	'Spetchley' (see 'Gnome')
20	'Meagheri'	29	'Star' (see Sagittaefolia)
39	Masquerade'	44	'Star' Mut.
23	'Merion Beauty'	45	'Sterntaler'
23	'Midget'	. 11/4	(see 'Goldstern' Mut. 2)
46	'Mini-Ester'	30	'Stuttgart' (Mut. 'Ivalace')
39	'Minor Marmorata '	18	'Stuttgart
23	'Miss Maroc'	· LULETTI IN THE PARTY OF THE P	(see 'Dickie Von Stauss')
26	'Needlepoint'	41	'Stuttgart' Mut.
26	'Nigra'	44	'Sylvanian' Mut. I
26	'Nigra Aurea'	41	'Sylvatica'
27	'Palmata'	30	'Telecurl'
39	'Paper Doll'	A	'Tenerife'
27	'Parsley Crested'		(see 'Minor Marmorata')
27	'Pedata'	30	'Thorndale'
43	'Perkeo' (see 'Ralf' Mut. 1)		'Tobler'
45	'Perle' (see Harald Mut. 7)	20	(see 'Prof. Fredrich Tobler')
39	'Peter'	30	'Tres Coupe'
41	'Pin Oak'	23	'Triton'
27	'Pittsburgh'	43	'Typ.'Schaefer I', Mut. I
46	'Pittsburgh' Mut.	31	'Ulster'
40	'Pittsburgh Variegated'	31	'Walthamensis'
28	'Pixie'	42	'Wichtel'
28	'Prof. Fredrich Tobler'	42	(see'Shamrock' Mut. 2)
28	'Ralf'	42	'Williamsiana'
43	'Ralf' Mut. I	44	'Wingertsberg' (see 'Klon-Wingertberg')
40	'Romance' (see 'Romanze')		
40	'Romanze'	31	'Woerner' (see 'Woerneri')
28	'Rusche'	31	'Woerneri' 'Yalta'
29	'Sagittaefolia'		'Yalta'
	0	42	'Zebra'

President's Message

Suzanne Warner Pierot



We are very excited and proud to publish 125 of the extraordinary line-drawings of *Hedera helix* done by Garry Grueber while working with Brother Ingobert Heieck in 1979.

Br. Ingobert was a Benedictine monk at the Neuburg Abbey near Heidelberg, Germany who had extensive ivy gardens, did all the research work on ivy of the 1970's and is the most respected ivy scholar in modern times.

Garry Grueber in 1979 was a University student who had a one-year internship at the Abbey with Brother Ingobert. Living by all the monastery rules, although not a Catholic himself, he ate with the monks in the refractory, during which time it was forbidden to speak. Silence continued after dinner in his tiny room where neither TV or radio was permitted. To pass the time Garry, who enjoyed drawing, would bring one ivy to his room and spend the evening sketching it as perfectly as he could so it would pass Brother Ingobert's inspection. Over time, he amassed hundreds of drawings.

Here is the story of how I got the line-drawings.

By chance I came across a copy of *Hedera Sorten*, Br. Ingobert's privately published book in German describing his ivy work. Very few copies of this book still exist. I knew of it but had only seen a "sort-of" translation by Alison Rutherford which did not purport to be an exact translation of *Hedera Sorten* but rather the translation of the 1983 Tutorial Thesis by Garry Grueber. Since Grueber worked so closely with Br. Ingobert the Thesis was considered to be a "translation". In 1987 the American Ivy Society privately published a few copies of the thesis in both English and German.

However, when I got the copy of the original book in German, I was stunned to see there were several hundred beautiful line-drawings of ivy —drawings that were horticulturally correct and approved by Br. Ingobert himself. All had been done by Garry Grueber while an apprentice and none of the drawings were in the Tutorial Thesis. I realized what a "find" these drawings were—and set about to locate Grueber to get permission to use them. (Br. Ingobert died in July 1993).

I learned that over the intervening years, Grueber had become an important name in the horticultural world specializing in development of new ornamental species for the floriculture industry. He co-founded "Proven Winners", one of the most respected plant brands in the international industry. He has recently founded

"Cultivaris" a horticulture company that offers ideas and project management in the international green industry.

In these pages you will find 125 of the Grueber line-drawings that were used to illustrate *Hedera Sorten*. Accompanying the drawings are short captions describing each ivy and to which Pierot Classification it belongs. Most of the descriptions are from Russell Windle's "Hedera etc." catalog with additional descriptions from ivy authors, Peter Rose and Hazel Key. Some of the drawings from Br. Ingobert's book have been eliminated because the ivy no longer exists. But all in all, the publication of these line drawings is an important addition to the ivy world's resources.

When I obtained Garry Grueber's permission to re-print his drawings, I also asked him to write an article explaining how they came about. It is quite an eye-opener. You will find it in the next pages.

Tuzanne Piero



Brother Ingobert (L) with Garry Grueber in the USA in 1981

My Time With Brother Ingobert At The Neuburg Abbey, Heidelberg Germany

By Garry Grueber

I met Br. Ingobert back in 1979—I had been looking for a horticultural internship or apprenticeship in the field of floriculture, preferably in the Heidelberg area, since that was where I lived at the time, after moving from Long Island to Germany in 1975 with my parents. The Neuburg Abbey's nursery just happened to be on the list of nurseries that were authorized to take on apprentices, so I applied. I received a phone call shortly thereafter, inviting me to visit for an interview. I rather naively didn't even think very much about the fact that this might be an active monastery - there are so many former medieval monasteries in Europe that are now private schools, hotels, restaurants, etc. One can imagine my surprise when the front gate of the monastery was opened by a tall, rather gaunt-looking monk in a long black habit and a shorn head! He took me on an extensive tour of the fairly small nursery, explaining about how he had absolved his apprenticeship at this nursery many years ago and later decided to become a monk as well. He spoke with a heavy southern German accent, since he was born and raised in Palatinate, about an hour southwest of Heidelberg, close to the border to France. I was fascinated by the nursery, with the diversity of ivies that I had never thought possible and decided right away to accept for a one-year internship. After the initial year there, I had considered extending my internship into a formal apprenticeship but then I was accepted by Geisenheim University. Over the next years, I always came back to work at the nursery during the spring and summer breaks at the university and also for a while afterwards.

Since my childhood, I had always been fascinated by plants and horticulture but I cannot say that I had ever been very interested in ivies—until of course I started to work at the monastery. I was utterly fascinated by the many varieties that Br. Ingobert had collected and his enthusiasm for the genus was absolutely contagious. At the time, he had about 150 varieties and his collection grew to over 500 over the course of the next few years. Br. Ingobert had also amassed a formidable reference library on the topic of *Hedera*, including some really valuable old tomes dating back to medieval times. He kept the library in his own living quarters, scrutinizing for any references he might find in regard to Hedera in general and since Br. Ingobert had never learned English, he was glad to have me on board so that I could assist him with non-German literature. This was, of course, well before the age of personal computers and the Internet, so Br. Ingobert maintained a vastly extensive card catalog of all the literature excerpts he had found. I didn't have a car at the time, so I chose to live on the premises during weekdays, returning to my parent's home only over the weekends. Benedictine monks are

known for their hospitality and I was given a small cell in the guest complex. It was a very simple and frugal room but looked out over the nursery and to the forested hills on the other side of the river. The monastery itself was founded in the I 2th century and had massive stonewalls surrounding the entire complex; the site is up on a slope overlooking the beautiful Neckar river, less than a mile upstream from the charming city of Heidelberg. Although I am not a Roman Catholic, the monastic community welcomed me into their midst. I got up at 6 AM (the monks at 4 AM), had all meals with the monks in the refractory, during which it was forbidden to speak. The meals themselves were very simple but wholesome, mostly prepared from the products that the monks themselves grew or produced on site. The monastery was conceived as being self-sufficient; the sale of ivy plants from the nursery brought revenue that helped them buy whatever else was needed.

While the monks all attended 7 worship ceremonies (with Gregorianie chants only, no instruments or organ music) per day, guests and workers were not expected to participate. Women were allowed into the church-but the entire grounds of the monastery itself were otherwise strictly off-limits for women. The monks were discouraged from leaving the premises and were forbidden to do so without permission from the abbot. There was also a strict code of silence within the monastery after 8 PM and, with no TV or radio, there was little to do during the evenings. Hence, since Br. Ingobert told me about his project to write a book on the information he had accumulated on *Hedera* varieties and since I enjoyed drawing, I offered to do the illustrations for the book. Every evening, I would take a leaf of a different variety to my cell and produce botanical illustrations. This was, of course, an excellent exercise to observe the minute differences and distinguishing characteristics between the varieties and honed my eye for further variations and sports in the greenhouses. The illustrations eventually made it into Br. Ingobert's most important work, *Hedera Sorten*.

I became very passionate about ivies as well and learned about how ivy varieties are related and how they originate. Br. Ingobert was always on the lookout for a sprig with a different leaf shape or color, for minute specks of variegation—even on the ivies that grew so abundantly around the monastery. I soon started searching for new varieties, in some cases quite successfully so. This passion for *Hedera* and their interrelationship later prompted me to write my thesis on the topic, which included histological studies of chimera patterns. I also assisted Br. Ingobert in corresponding with members of the American and British Ivy Societies, so I met some of the top experts of the *Hedera* world at the time: Peter Rose, Henry Schaepman, Stephen Taffler, Sabina Sulgrove, Suzanne Pierot. Br. Ingobert was eventually invited to attend the AIS convention in Florida and I was asked to accompany him as an interpreter and driver. To the best of my knowledge, this was the first and only time that Br. Ingobert travelled outside of Europe and after living behind monastery walls for most of his life, the experience of travelling to the US must have been quite overwhelming.

Br. Ingobert Heieck was an extremely humble and modest man, with a disarming openness and friendliness. He tended to be rather shy and reclusive (as one would expect of a monk) but was a very talented horticulturist whose broad plant


knowledge extended well beyond ivies and one of the best mentors and teachers I have ever met. He had a broad smile and always enjoyed a good laugh but his entire demeanor and behaviour was always very monastic, obedient and correct. It was a huge loss to the ivy world—and indeed to the entire industry—when Br. Ingobert contracted bladder cancer over a decade ago and eventually succumbed to the disease, patiently and humbly enduring the debilitating pain and demise that cancer brings.

The solid horticultural foundation that was built during my time at the monastery —and the passion for plants that was instilled into me by Br. Ingobert—were the stones upon which I built my career. After getting my degree in horticulture, I went on to work as a head grower in a Swiss nursery specialized in ferns, afterwards working for three years as a engineer at the research institute for floriculture in Geisenheim, specialized in developing new ornamental species for the floriculture industry. The next twenty years, I worked for the Kientzler group of companies in Germany, responsible for new product development, intellectual property management, international contacts and marketing, eventually entering the management and becoming a part-owner of parts of the company. In this position, I co-founded the Proven Winners network 16 years ago, which has now grown to become one of the most respected plant brands in the international industry. About one and a half years ago, I left the Kientzler group—on good terms, I might add—and founded a company called Cultivaris together with two colleagues and friends—a services company that offers idea and project management in the international green industry (www.cultivaris.com).

Again, I owe much of the success that I have had over the years to the knowledge, enthusiasm and humility that I learned from Br. Ingobert—his legacy and inspiration lives on but he is sorely missed indeed.



Brother Ingobert sticking cuttings in the ivy nursery at the Neuberg Monestary



Illustrations are placed in the same order as in Br. Ingobert's German treatise, Hedera Sorten. You will find an alphabetic index on page 5.

'Alt Heidelberg' (M)

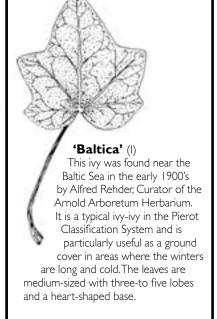
This cultivar, which doesn't look much like an ivy at all, was selected in 1972 by Brother Ingobert. The original proposed name was 'Heidelberg' but was amended to 'Alt Heidelberg' (Old Heidelberg) to avoid confusion with an alreadynamed ivy.

It has small, asymmetrical, leaves that resemble those of the oak tree. The margins are rolled under with almost nonexistent petioles that twist around the stem. This unusual ivy is exceptionally short-jointed, slow growing, compact and selfbranching.



'Atropurpurea' (I) One of the so-called "purple ivies",

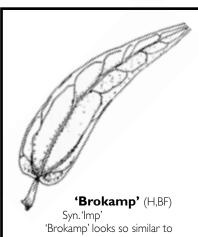
One of the so-called "purple ivies", because its leaves turn a dark purplish-black in winter. The depth of the winter color increases with exposure to cold and in open situations but reverts to a deep dark-green in the summer. Leaves are three-tofive-lobed, to almost triangular, with the terminal lobe elongated. Its vining habit makes it good against a wall. This ivy was known in 1885.



Not for reprint in any media witout written permission from The American lvy Society.

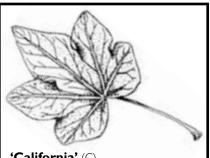






'Brokamp' looks so similar to 'Gavotte' it is hard to tell the difference, ('Gavotte' is slightly wider); but they were selected from different clones by the Brokamp Nursery in Germany. Its willow-like, almost lobe-less leaves are tapered and a medium-to dark-green color. Self-branching.






'California' (C)

This is one of the least curly of the "Curly" ivies in the Pierot Classification System. It is not the outside edge of the leaf that is curly; it is in the sinuses near the base of the leaf where the petiole is attached. It has medium-sized leaves, is strongly self-branching, with five broad lobes and a heart-shaped base. The lobe tips are rounded and veins are slightly raised. Leaf stems and internodes are so short that the vines are closely set with leaves.



'Carolina Crinkle' (C)

This curly ivy has five-to-seven lobes with an elongated terminal lobe. All the lobes are deeply cut and slightly wavy with the tip of the lobes turning downward. The width of the leaf is almost as long as wide. The color is a shiny, bright-green.




The leaves are utterly unlike

an ivy: They are almost round, slightly depressed and with margins upturned so that the concavity aptly describes its name. They do have lobes but the tips are so short they are easy to overlook. This medium-green ivy is a sport of 'California'.

'Congesta' (O)


The way the leaves grow remind you of a ladder: One leaf right on top of another and arranged on opposite sides of short, stiff stems. The leaves are sharply triangular to three-lobed, with a cordate base. It is smaller than its cousin 'Erecta' and is a great plant in the rock garden or used as an instant bonsai. It was previously known as 'Minima'.

Not for reprint in any media witout written permission from The American lvy Society.






As the name implies, the leaves and even the prominent veins are fan-shaped. All fan-shaped ivies have leaves that are broader than they are long and this is markedly true with 'Fan'. The five-to-seven short, fat lobed leaves have shallow sinuses that seem to form a pleat or wave. Because it has a cluster of small leaves at virtually every node, it is a particularly good pot plant.



$\textbf{`Christian'}\ (M,H)$

This miniature, heart-shaped ivy has small leaves with not very pronounced, rounded lobes. It is compact, self-branching and resembles 'Ralf' and 'Director Badke' but 'Ralf' is much larger.



'Crenata' (F)


This old English variety (1867) has broad fan-shaped leaves, with five-to-seven palmately, pointed lobes and a truncate base. Color is matt dark-green, with prominent white veins.




'Dickie Von Stauss' (O, C) This ivy has five-lobed broad leaves that are strongly-veined, convoluted at the sinuses and with a deep fold down the center of the leaf. It is a sport of 'Stuttgart', very dense, almost upright and this stiff, upright habit makes it quite useful for bonsai work.



'Emerald Gem' (I) This strong, vining ivy has bright, shiny leaves. In general the terminal lobe is shorter than wide, or only as long as wide and their sides are strongly convex.



This ivy is a fasciated sport of 'Shamrock' with stout, thickened and flattened stems that are densely clothed in small 'Shamrock'-like leaves. The strong shoots grow upright and are densely set with leaves. What makes them so interesting is that the three-lobed leaves are nearly divided all the way to the petiole and overlap each other. Good for bonsai work.



Not for reprint in any media witout written permission from The American lvy Society.



'Garland' (H)

Aptly named because the leaves are positioned closely and overlapping, they give the appearance of a wide garland. The leaves are large and broadly heartshaped, although there is an occasional 'notch' in the leaf. It is a sport of 'Hahn Self-branching'.



This is one of the darkest-colored ivies with a glossy, purple-red color in the winter. This "gloss" was described In the Gardener's Chronicle of 1867 as "... looking as if it had been varnished". It usually has three lobes but occasionally has leaves that are almost unlobed as in this drawing. A vigorous grower and good as a climber for a wall.



'Green Feather' (M, BF)

Syn. 'Meagheri'

The very small leaves have three-to-five long, pointed, narrow lobes that fold upward along the midrib, sometimes almost folding the leaf in half. The terminal lobe is much longer than the others. It is a rich-green color with long wiry vines and is self-branching.



'Green Finger' (BF, M)

A small, almost dainty ivy with darkgreen leaves that are small, narrow and unlobed, although occasionally having one or two spur-like lobes. The leaves are densely set on self-branching vines. It is a sport of 'Star'.





'Gnome' (M) Syn. 'Spetchley' This is one of the smallest ivies with leathery leaves that are as tiny as your fingernail. These half-inch dark-green, shiny leaves have barely three rounded lobes or are even unlobed, elliptical or slightly triangular. Although it is densely self-branching the stems are stiff. Good rock garden plant. Slow growing. The synonym 'Spetchley' is now the accepted name.



'Harrison' (I) This small, three-to-five-lobed ivy has dark-green leaves with whitish veins and a prominent, triangular, terminal lobe. Leaves turn dark-purplish-green in winter. Good outdoor ivy.



This beautiful Bird's Foot ivy has darkgreen leaves that are flat, small and star-shaped with an elongated terminal lobe and rolled margins. Though its vines grow long, they are generously leafed, sometimes with as many as five leaves growing from a single node.



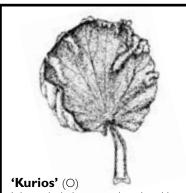
'Itsy Bitsy' (M, BF)

The leaves of this tiny ivy are three-lobed to rarely five-lobed. It is a miniature selection from "Pin Oak" and is very selfbranching and compact.



'Ivalace' (C)

This is an easy ivy to identify with its small, shiny leaves, one of the glossiest of all ivies. The medium sized, brightgreen leaves have five lobes and margins that are finely crimped, giving a lacy appearance. Somewhat self-branching, especially when pruned.



It is particularly appropriate that this mutation from 'Shamrock' should be here because it was found in 1979 by Br. Ingobert in the Neuburg Monastery garden where Garry Grueber made these drawings. 'Kurios' is almost round and similar to 'Big Deal' but differs because of its margins which turn both upward and downward. It has thick fasciated petioles.



'La Plata' (M. BF)

The leaves are small and predominantly three-lobed or with insignificant basal protrusions. It resembles 'Needlepoint' but with blunt tips. It was named for the first research center of AIS located in La Plata, Maryland. The plant is very selfbranching and compact.



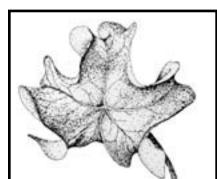
'Little Gem' (BF)

The leaves are three-lobed with the base pinched so the leaf is folded slightly upward at the base. Center lobe points downwards and the color is a mediumgreen. A sport of "Pittsburgh".



'Lucida Aurea' (V, I)

This Victorian ivy has medium-sized, three-lobed leaves with rounded tips and a cordate base. The dull-green color has some yellow mottling in the new growth when grown in a greenhouse in cool temperatures and bright light. Variegation is better when planted outdoors.



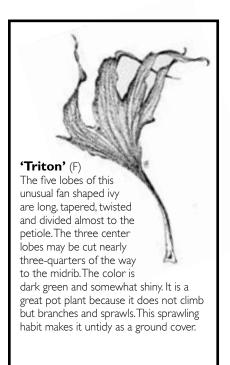
'Manda Crested' (C)

One of the first curly ivies and still one of the best. The five lobes of the three inch leaves are strongly pronounced and twisted. The leaf sinuses have an upward curvature while the lobes point downwards giving the curly effect. The jade-green leaves are somewhat shiny but thin. It is a sport of 'Merion Beauty'.



'Maple Queen' (I)

This ivy, a mutation from 'Pittsburgh', is not grown much anymore possibly because of its typical ivy-ivy shape. Gardeners now want leaves that are more interesting. But it is an easy grower and relatively hardy. Unlike most ivies, this one has a U.S. Plant Patent Number (429) that was issued in 1940 to Mr. Sylvan Hahn of Pittsburgh, PA.





'Merion Beauty' (M)

What makes this an interesting ivy is not the shape of the five-to-seven lobed leaves but their small size combined with the shortness of the internodes. It is an old sport of 'Pittsburgh' named for Merion, Pennsylvania where it was found. Because it grows in a mound, it is useful in the rock garden as well as in topiaries.



'Midget' (M, BF)

This is a small version of 'Needlepoint' with star-shaped leaves that have three-to-five lobes. It is very compact and self-branching but prone to reversion



'Miss Maroc' (BF)

Reputed to have originated in Morocco, this five-lobed ivy is asymmetrical with a star-like leaf and irregular margins that are both rolled under and crimped. It is similar to 'Manda Fringette', 'Green Ripple' and 'Manda Star'.






2002 'Teardrop'


















'Nigra' (I) This ivy was known and described as early as 1872. The leaves are small, three-lobed with a deep, dark-green color which turns dark-blackish-green in winter. A good climbing ivy.





'Palmata' (F)

This old variety (1846) has dark-green leaves that are broader than long, with mostly three-to-five, forward-pointed, triangular, shallow lobes. It has light-green veins that are prominent on the underside of the leaf. Br. Ingobert notes that it is often mistaken for 'Crenata' or 'Digitata'.




This curly ivy was introduced before 1950. Leaves appear almost round because the lobes are so shallow. The margins are strongly curled and crested. The "cresting" or extra tissue is sometimes also found along the main veins, especially during slow growth.



'Pedata' (BF)

This ivy is a perfect example of a Bird's Foot in the Pierot Classification System with its very long terminal lobe which is one to one-half times as long as the lateral lobes. All of the five lobes are narrow but the lateral lobes are at right angles to the midrib. Lobes become broader in summer. Dark-green with whitish veins.



'Pittsburgh' (I)

Most of our modern self-branching ivies can trace their heritage to this ivy. That does not mean that all cultivars came directly from 'Pittsburgh. For example 'Pittsburgh' gave rise to 'Maple Queen', which, in turn gave rise to 'California'. It is also a good example of an "Ivy-ivy" in the Pierot Classification System. Leaves are three-to-five-lobed, sharply-pointed with a heart-shaped leaf base.



This small ivy is a soft-green color with leaves of varying size. Some are tiny (one quarter of an inch), while others are one to one-and-one-half inches long with margins that are slightly rolled under. It usually has five lobes but occasionally has seven. Although it is basically self-branching, it is capable of making long vines.



'Prof. Fredrich Tobler' (O) Syn. 'Tobler' In the United States this ivy is known only as 'Tobler', although it was named for Prof. Fredrich Tobler; Director of the Botanical Gardens of Munster and of Dresden. This sport of 'Star' has leaves that are completely split into three-to-five sub-leaves which sit almost directly on the stems. During rapid growth the


leaflets may be fused together.




The three lobes are decidedly rounded. Leaf base is deeply cordate. New growth is light-greenish-yellow, maturing to medium-green. Veins are not pronounced. Self-branching.




'Rusche' (C)
Leaves are divided into three parts by deep sinuses. Lobes are wedge-shaped, often pointed downward. This fast-growing ivy was selected from a clone of 'Tobler' by Br. Ingobert at the Neuburg Monastery ivy garden in 1968. Color is mid-green, veins lighter with a touch of red at the junction of the petiole and the leaf-blade.







'Spear Point' (BF) Syn.'Green Spear' This small, three-lobed ivy has a long terminal lobe and two small forwardpointing lateral lobes.The stems are wiry. It forms dense, dainty plants and is good climber.





'Stuttgart' (C)

This is a mutation of 'Ivalace' except that the leaves are much larger – almost twice as large. Leaves are five-lobed with the margins rolled downward. It is dark green, very shiny and has a stiff upright habit. Self-branching.



'Telecurl' (C)

The medium-green leaves are so deeply curled that some look as though there were three leaves coming out of a single petiole. The three-to-five lobes are twisted downward and the base is heart-shaped.




'Thorndale' (1)

The leaf shape is very similar to H. hibernica but shinier. It has large dark-green leaves that are a little wider than long. It has five lobes with a broad terminal lobe and a heart-shaped base. The margin of the leaf has a slight ripple and the veins are whitish. Its hardiness has made it a popular ground cover, reputedly surviving temperatures of -31 degrees F.




'Tres Coupe' (BF)


This ivy is a vigorous grower with a terminal lobe almost twice the length of the laterals and wide sinuses. Color is mid-to dark-green, the prominent veins are a lighter color. It is self-branching with a bushy habit of growth.



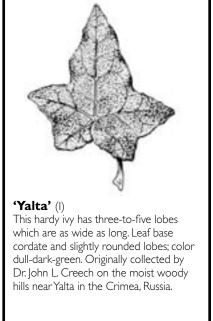
heart-shaped to nearly straight across.

Veins radiate out from the petiole. Moderately self-branching.





A good climber.





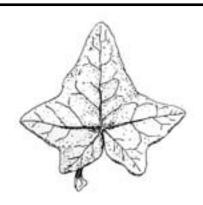
'Anne Marie' (V, I)

The outstanding feature of this ivy is the way the margins are variegated white to cream while the center has shades of green and gray. Leaves are medium-sized with five rounded lobes and very shallow sinuses. Color is best in good light.



'Aureo-variegata' (V, I)

This ancient variety, first described as early as 1771, has small, broadly triangular, three-lobed leaves with a chartreuse margin. Leaves become all green as they mature.



'Buttercup' (V, I)

This five-lobed, yellow-leaved ivy was found in Ireland in 1925. For best color, it must be grown in full sun. In shadier areas, color is not yellow but chartreuse to pale green with the oldest leaves becoming all-green.



'California Gold' (V, C)

This gently curly ivy has the shape and compact growth habit of 'California' but is variegated with yellow-to-gold blotches on a green background. The branches are somewhat stiff but it becomes a bushy plant. Slow grower.



'Caecilia' (V, C)

The five-lobed leaves have fluted and crimped or wavy margins. Variegation is a mottled gray-green or green—on-cream in the center with a white margin. Best color in good light.



'Chester' (V, H)

This ivy is broadly triangular, three-lobed, flat and with a heart-shaped base. The basic color is a creamy-yellow with a gray-green variegation in the center and a wide, creamy-white margin. Best color in good light.



'Chrysanna' (V)

Br. Ingobert described this as "a strange ivy" because of the variety of leaf shapes, from unlobed to some with three or five lobes. The variegation, too, is strange. Sometimes it has spots of yellow, gray and occasionally white, while at other times it is non-existent. The variegation seems to be seasonal. Best variegation in cool weather.



'Elegantissima' (V)

Leaves are sharply three-lobed, with a wide, white margin and a green-gray center. These margins have a pink tint which becomes more intense during cold temperatures. Plants are inclined to be "leggy", only branching below a cut. Very slow grower.




'Eugen Hahn' (\lor, \vdash)

The leaves of this ivy are dappled and speckled with light-green, dark-green, grey-green, white-to-yellowish-white and are distributed in large or small patches over the whole leaf. A variegated sport of 'Sylvanian', it is remotely three-lobed, more often unlobed and frequently has a lobe-like protrusion on one side of the leaf base. It becomes all-green with age.



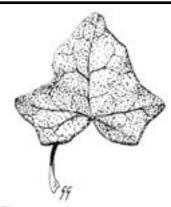
'Eva' (V, BF)

This variegated Bird's Foot ivy has three forward-pointing lobes, with the terminal lobe twice the length of the laterals. The margins are creamy-white with an irregular gray-green center. The leaves are arranged close to the stem. It is self-branching but light pruning produces more branching.



'Fantasia' (V, I)

It is the lack of chlorophyll that gives this plant its beauty. The leaves are white-to-creamy-white with evenly scattered green speckles and blotches—but the overall effect is white. Even the main veins are white. It is a presumed sport of 'Pittsburgh Variegated' with typical ivy-shaped leaves that become green with age.



'Flavescens' (V, I)

The outstanding feature of this slow-growing ivy is its pale-yellow leaves which remain yellow even when not grown in full sun. When they are fully exposed to the light, they take on a deeper yellow color. It looks great in an all-yellow garden. The leaves are three-lobed but the lobes are not prominent.



'Gertrud Stauss' (V)

This ivy is gray and gray-green in the center with a narrow, cream-to-white margin which is slightly wavy. It has threeto-five forward-pointing lobes and a heart-shaped base. Br. Ingobert described this self-branching ivy as "handsome".



'Discolor' (V, I)

Syn. 'Minor Marmorata' This old English variety (1860) has threeto-five, broad lobes with a heart-shaped base. The new growth is white with green and gray-green speckles. With age the leaves become mottled-green and eventually a dark-dull-green. A good outdoor ivy.



This is an old ivy and one of the first colored ivy cultivars to become popular as a pot plant. It has leaves that are graygreen with silver-gray blotches and cream edges. The medium-sized leaves have three-to-five lobes, with the basal lobes mere projections. Shallow sinuses make the leaf look triangular.



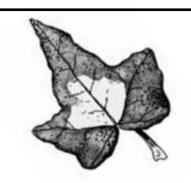
'Goldcraft' (V, I)

This is a yellow-gold ivy with a green center.The young leaves are especially vellow, becoming all green with age. Leaves are five-lobed, with the center lobe broadly wedge-shaped.



'Gold Dust' (V, I)

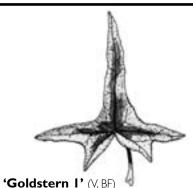
It is the green specks and splashes over the entire leaf that identifies this gold ivy. There is no white or cream in the variegation. The leaves are five-lobed and the terminal lobe is longer than wide. Self-branching.



'Goldherz' (V, I) 'Goldheart' This ivy is known today as 'Gold Heart'. It is one of the most dramatically variegated ivies with its strong splash of bright yellow in the center of the dark green leaf. The color holds all year but is best in good light. Occasionally a leaf reverts to all-green, particularly when grown as a ground cover. These green leaves should be removed. It is a particularly beautiful ivy when it climbs a wall or hangs down freely.



'Golden Pittsburgh' (V, I) Very similar to 'Pittsburgh Variegated' but the coloration is more yellow-togold, especially in cool temperatures. The variegation is streaky with blotches of cream, yellow and gold on a mediumgreen leaf. Leaves have three-to fivelobes. Self-branching.



This variegated sport from 'Star' was selected by Br. Ingobert at the Neuburg Monastery, Germany in 1979. Leaves are five-lobed with the terminal lobe often twice as long as the laterals and the basal lobes point backwards. Self-branching. Color is yellow to chartreuse, with an irregular darker-green center, becoming all medium-green with age.



This is an old variety (Denmark 1958) that is a presumed sport from 'Pittsburgh'. The leaves are wedge-shaped, medium-sized and mostly three-lobed. The middle of the leaf has shades of gray on green with an irregular creamy-white margin. It is similar to 'Anne Marie' but smaller and with less white/cream color.



Syn. 'Dealbata' Known today as 'Dealbata', this ivy has leaves that are three-lobed and triangular shaped. Their dark-green color is splashed with cream-to-white on the new growth, turning all-green with age.



'Jubilee' (V, M)
This miniature ivy has a profusion of leaves-some are a half-inch long and wide but even the large leaves are only about three-quarters of an inch. No two leaves are colored the same but generally they are a light-silvery-green with dollops of dark-green splashed on them and edged a creamy-white. They are irregularly-shaped and densely arranged on the vine.



This sport of 'Ingrid' has five lobes but the two basal lobes are very small. The basic color of the leaves is white-to-ivory, strewn with sprinkles and splashes of green and occasionally gray-green flecks of varying size. It is sometimes confused with H.h.'Schafer Three'." Kolibri" is the German word for "Hummingbird".



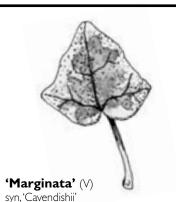
'Lee's Silver' (V) This medium-green ivy has an irregular silver-gray center and a wide creamy-white margin. Leaves are three to five-lobed. Slow growing.




'Kleiner Diamant' (V, M) syn. 'Little Diamond' This ivy is known today as 'Little Diamond' but not much is known about the background of this ivy with small diamond-shaped leaves that are closely set on the stem. It has a gray-green center and a creamy-white border. It is a presumed sport of 'Glacier'.

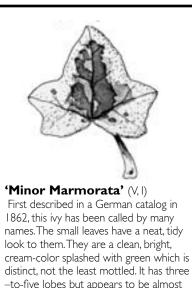


'Maculata' (V, I)
The 'Maculata' drawn here was described by Br. Ingobert as having a relatively large leaf—about 2 ½ by 2 ½ inches with five lobes. The variegation is greenishgray with some light-gray. The margin is narrow and irregularly seamed with white.




This ivy was described by Hibberd in 187I. The medium-to-large leaves are triangular with three, acutely pointed lobes, shallow sinuses and a truncate base. The center is green-to-gray-green with an irregular white-to-cream margin.





triangular.

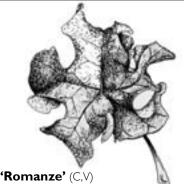






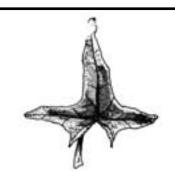
'Pittsburgh Variegated (V, I)

For many years there was no variegated cultivar of 'Pittsburgh'. Then, in 1938, Robert Manda (Manda Crested) found a sport from 'Pittsburgh' that was colored and from this we get 'Pittsburgh Variegated'. The leaves are small and typically ivy-shaped with a somewhat wavy margin. On new growth, leaves can be speckled cream-to-white or white with green specks all over:



Syn. 'Romance'

This variegated ivy was discovered and named in 1979 by Br. Ingobert. It is a selection from 'Luzii'. The curly leaves are five-lobed and resemble the shape of 'Manda Crested'. Even the lobes are deeply fluted, heightening the overall curly effect. Color is a light-green with a slightly darker-green mottle.



'Sagittaefolia variegata l'


(V. BF)

'Sagittaefolia variegate I' is not a variegated form of 'Sagittaefolia' (one of the quirks of ivy nomenclature). It has three-to-five slender lobes with a terminal lobe almost twice the length of the laterals. The leaves have a gray-green center bordered with creamy-white that becomes all-green with age. Variegation is most prominent on new growth. The leaves grow close together on the stem.



'Sinclair Silverleaf' (V, I)

This ivy with small leaves and three to five-lobes is similar in shape to 'Merion Beauty'. The variegation changes as the leaves get older. New growth may be creamy-yellow-to-white but, as the leaves mature they first become mottled-green and then entirely green. Densely self-branching. Color is most intense in cool temperatures.





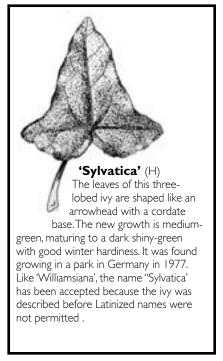


This unnamed mutation of 'Stuttgart'

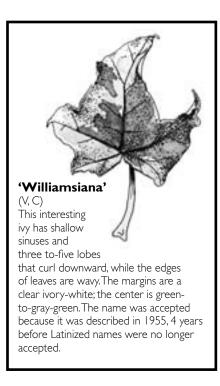
has the same dark-green shiny leaves

as 'Ivalace' but has only three lobes and

appears less curly. It is a vigorous grower.



Not for reprint in any media witout written permission from The American lvy Society.





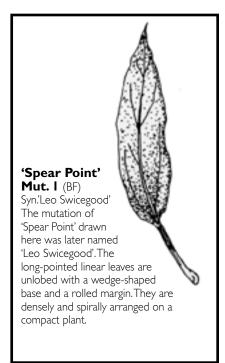
The leaves of this ivy are more or less striped (hence its name) with bands of cream-to-white on a green-gray background. It is a fasciated leaf-sport of 'Harald' but less lobed. The leaves are barely fan-shaped, with three to five forward-pointing lobes.




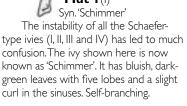


'Shamrock' Mut. 3 (O, F) Syn. 'Knulch' It is interesting that this mutation from 'Shamrock' looks more like 'Big Deal'. It is now known as 'Knulch', a German name for a scallywag. Its nearly round leaves are a dull-green with an irregular margin which is distorted and gnarled. The margin is rolled downward giving a cupped appearance.












'Ralf' Mut. I (H) Syn 'Perkeo' This mutation of 'Ralf', now known as 'Perkeo', has small, round, puckered, heart-shaped leaves. New growth is a light-greenish-yellow, maturing to medium-green. Perkeo was the name of the Court Jester in Heidelberg and the caretaker of the famous Heidelberg wine cask.



as long as the lateral lobes. It is a great,

hardy ground cover with outstanding

winter color.



named for the daughter of the grower.

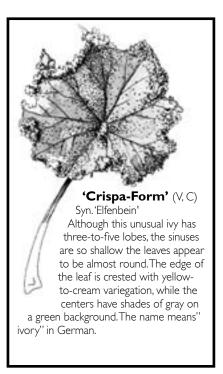
It has dark-green leaves that are barely

three-lobed.



Lobes become broader and less divided

during rapid growth.





Syn, 'Goldwolke'
When Grueber drew this ivy it was
known as merely a mutation of 'Harold'.
Later it was named by Br. Ingobert as
'Goldwolke', a German word meaning
"gold cloud". The irregular variegation is
a chartreuse color on a mid-green leaf.
This ivy easily reverts to all-green, so
care should be taken to propagate only
variegated stems. It is three-lobed, with
shallow sinuses and a cordate base.



'Harald' Mut. 7 (V. C) Syn., 'Perle' 'Harold' has had many mutations and this one, number 7, is now called 'Perle'. It has an upright growth habit and leaves that are three-lobed or sometimes unlobed. The variegation is gray-green in the center, with an irregular, white, rolled-under

margin. May have flattened stems and

distorted leaves.



'Gertrud Stauss' Mut 2 (V,C)

'Syn., 'Ambrosia'
This unusual ivy has small, closely-set, slightly curled and twisted leaves that fold over on themselves. The white-to-cream variegation on the margins of the medium-green leaf is particularly interesting because of its "clean" color. It was found by Br. Ingobert as a mutation of 'Gertrud Stauss' but is now called 'Ambrosia'



Not for reprint in any media witout written permission from The American lvy Society.



'Mini-Ester' (V, M, BF)

The tiny leaves of this unusually compact, self-branching ivy makes it a stand-out favorite as a houseplant or in the rock garden. It has three-lobes with the terminal lobe twice as long as broad. Margins are white-to-cream with a green-to-gray-green center.



'Pittsburgh' deserves its place in history because it is the first of the self-branching ivies. This mutation, called 'Serenade', has small leaves, five lobes and a central splash of chartreuse to pale-yellow-green. The older leaves become all-green. It is similar to 'Peter' but smaller and more self-branching.

GLOSSARY

Basal lobes The two lower leaf lobes. Sometimes so small they

may go almost unnoticed.

Cordate Heart-shaped Fasciation Forms a bunch

Lateral Lobe The lobes immediately below the center or

terminal lobe

Lobe A projection of a leaf regardless of shape

Midrib The central vein that runs vertically from petiole to

the top of the terminal lobe

Node The place where the petiole joins the stem

Petiole The leaf stalk or stem of a leaf Self-branching Shoots rising from every node

Sinus The gap, division, or curve between two lobes

Terminal Lobe The projection at the top of leaf.

Also called Center lobe

Truncate Cut across the bottom of leaf. Almost straight
Vining An ivy whose shoots elongate to form long "vines"

IVY OF THE YEAR 2010 *Hedera helix* 'Ritterkreuz'

The American Ivy Society has selected *Hedera helix* 'Ritterkreuz' as its 2010 Ivy of the Year. 'Ritterkreuz' is one of those ivies that you may overlook at first glace but when you take the second look, you will be won over. Ritterkreuz is German for Knights Cross and the leaf shape is reminiscent of a Maltese Cross. This ivy sported from *Hedera helix* 'Perfection', a large 'Needlepoint' ivy at the Neuburg, Monastery Nursery, Heidelberg, West Germany and was registered by Brother Ingobert Heieck in 1981.

This Bird's Foot ivy in the Pierot Classification system has obscurely five lobes, with two small basal lobes, sometimes appearing as teeth on the lateral lobes. The terminal and lateral lobes are angular, sometimes toothed and are broadest near the middle, giving an almost diamond shape to the lobes. Color is mid green with lighter veins. When planted outside, the color will become dark green with a reddish cast in winter.

This versatile ivy does well as a houseplant, can be used in all types of topiary and has been shown to be winter hardy up to at least zone 6 or-10 degrees (F). It will climb low walls but is not particularly fast growing either on a wall or in the ground.

There is commercially available an ivy under the name *Hedera helix* 'Florida', which was sent to the American Ivy Society Research Center for identification. This ivy is *Hedera helix* 'Ritterkreuz'. Since 'Florida' is a newer name and has not been registered, 'Ritterkreuz' is its correct name.

The American Ivy Society started the "Ivy of the Year" program in 2001 with 'Lady Frances'; 2002 'Teardrop': 2003 'Golden Ingot'; 2004 'Duck Foot'; 2005 'Misty'; 2006 'Anita'; 2007 'Shamrock"; 2008 'Gold Child' and 2009 'Eva'

For successful outdoor planting, remember to plant deep, removing several of the lower leaves and planting to the new lowest leaves. Ivy will root along the new stem, helping it to become established. When possible, plant variegated ivies where they will get some protection from the winter sun and wind which causes most seasonal damage.

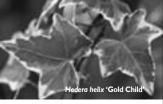
To join the American Ivy Society: \$20.00 annually, includes a free plant, *The Ivy Journal* and three Newsletters. Application and mailing address are available at www.ivy.org.

Press information or photos contact: Suzanne Pierot, Tel: 845-688-5318, E-mail: Suzanne@hvi.net The American Ivy Society website: www.ivy.org.



WANT A FREE IVY PLANT EVERY YEAR?

We send one to our members each year as part of their annual membership! *



The American Ivy Society is the worldwide authority for the over 400 cultivars of *Hedera*.

Send \$20* with your name and mailing address to:

AlS Membership Chairperson, 512 Waterford Rd., Silver Spring, MD, 20901

* For U.S. Only

Or join on line at www.ivy.org

Evergreen Nursery, Inc.

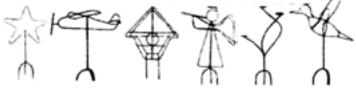
Wholesale growers of Ivies for 27 years

Algerian Ingelise Shamrock
Algerian Variegata Ivalace Telecurl
Anne Marie Manda's Crested Walthamensis

English Needlepoint

All products available in 4" pots. English also in 2 1/4" pots. To view samples or price, go to www.evergreennurseryinc.net
To order, call toll free 1-800-521-7267

CLIFF FINCH'S TOPIARY ZOO



Offering a selection of topiary frames (559) 822-2315 ph/fx PO Box 54 Friant CA 93626 www.topiaryzoo.com

If you have seen one begonia... you haven't seen them all.



Discover a World of Diversity **American Begonia Society**

PO Box 471651 San Francisco, CA 94147 membership \$25 yearly 6 issues of the *Begonian* www.begonias.org

Euro American

Quality Plants. Innovative Thinking.

EuroAmerican is the second largest producer of liners in North America. Specializing in the year-round production of most of our "young plants". EuroAmerican sells the best garden-performing varieties of our nationally-known consumer brands.

EuroAmerican Propagators, L.L.C. • 32149 Aqueduct Rd, Bonsall, CA 92003 Phone: 888-323-0730 • Web site: www.euroamprop.com

GROWERS OF QUALITY GROUND COVERS AND HARDY ORNAMENTALS SINCE 1947



U.S. ROUTE 20 P.O. BOX 277 PERRY, OH 44081



The Association for plant and flower people who grow in hobby greenhouses, windows, and under lights!

USA \$28/yr., Canada /Mexico \$30/yr, Overseas \$31/yr.

Hobby Greenhouse Association 8 Glen Terrace, Bedford, MA 01730-2048

http://www.hobbygreenhouse.org

MARY'S PLANT FARM & LANDSCAPING

- 65 hardy ivy varieties acclimated to Z6. 1-2 yr. rooted plants in 2.5" or 4" pots.
- Home of the original *H.h.* 'Galaxy'.
- Complete nursery catalog of field grown perennials, roses, wildflowers, shrubs and trees.

www.marysplantfarm.com

2410 Lanes Mill Road, Hamilton, OH 45013

Endowment Fund

The American Ivy Society has established an Endowment Fund for the purpose of studying and propagating ivy, educating the public about ivy and promoting the appreciation and enjoyment of ivy.

Contributions may be sent to: AIS Treasurer, Susan Hendley

400 Yale Avenue, Zanesville, OH 43701

Checks should be made payable to The American Ivy Society.

Please mark clearly: 'For AIS Endowment Fund'

All contributions are tax deductible.

COMMERCIAL SPONSORS

Classic Groundcovers, Inc.

405 Belmont Rd. Athens, GA 30605 706-543-0145 www.classic-groundcovers.com

Cliff Finch's Zoo

P.O. Box 54, 16923 N. Friant Rd. Friant, CA 93626 559-822-2315 www.topiaryzoo.com

Dodds Greenhouses

1213 Conncession 2 RR.6 Niagara on the Lake, ON LOS IJO Canada 905-468-5200 www.doddsgreenhouses.ca

EuroAmerican Propagators*

32149 Aquaduct Road Bonsall, CA 92003 888-323-0730 www.PWEuro.com

Evergreen Nursery

ISOI Dials Mill Rd. Statham, GA 30666 I-800-521-7267 www.evergreennurseryinc.net

Foremostco, Inc*

8457 NW 66 Street, Miami, FL 33166 305 592-8986 1-800 421-8986 www.foremostco.com

Green Gate Farms*

1880 Schluersburg Rd Augusta, MO 63332 636 798 2202 greengatefarms@aol.com

Gilson Gardens

P.O. Box 277, 3059 US RT 20 Perry OH 44081 440-259-4845

Hardin's Wholesale Florist

329 W. Bowman Ave Liberty, N.C. 27298

Heritage International

700 Fairway Dr. Camarillo, CA 93010 805-484-5256

Hobby Greenhouse Association

8 Glen Terace Bedford, MA 01730-2048

Ivy Designs, Inc. PO Box 1997

PÓ Box 1997 Apopka, FL 32704 407-889-5161

The Ivy Farm, Inc.

P.O. Box 116 Locustville, VA 23404 737-787-4096 ivyfarm@theivyfarm.com

Ivy Leaf Nurseries Ltd.*

David Sircombe 'Joshua's Rest' Ballycullen, Ashford, Co. Wicklow, Ireland 0404 45497 E-mail: ivyleaves@eircom.net

Mary's Plant Farm & Landscaping*

2410 Lanes Mill Rd. Hamilton (McGonigle), OH 45013 513-894-0022 www.marysplantfarm.com

Oak Bend Nursery

140 Soule St. Athens, GA 30605-3624 570-763-3362

Stewart's Greenhouse, Inc.

P.O. Box 1848, Mt. Dora, FL 32756 352-383-8280 stewartsgrhs@aol.com

lly Journal 2009 Vol. 35 www.ivy.org

^{*}Indicates web sponsorship at www.ivy.org



U. S. Postage Non-Profit Org. PAID Naples, FL Permit No. 201